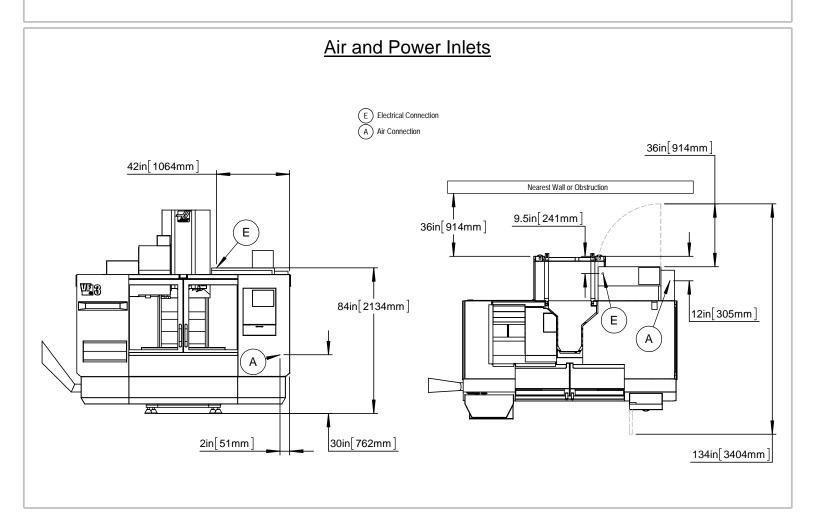
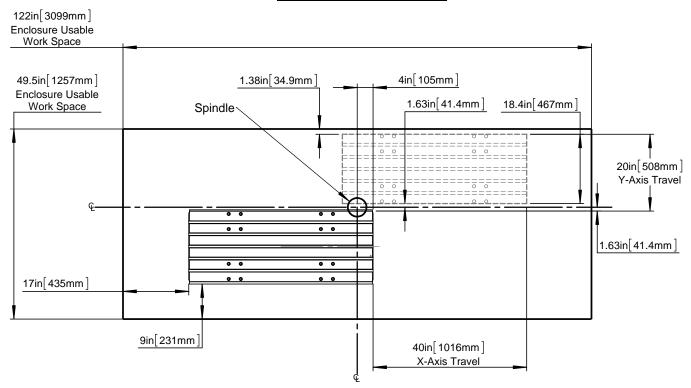


Anchor Pattern Note: Foundation must extend at least 12in [305mm] from bored holes. 68in 1727mm Min. [6X Ø38mm **₹216mm**] 26in[660mm] Nearest Wall or Obstruction (6x) Anchor Kit (Hole #1) 48in[1219mm] 36in[914mm] (Hole #1) 34in[864mm] 25.5in[647mm] 0 89in[2261mm] Min. 30in[762mm] Machine Front 44in[1118mm]



X/Y Axis Clearances

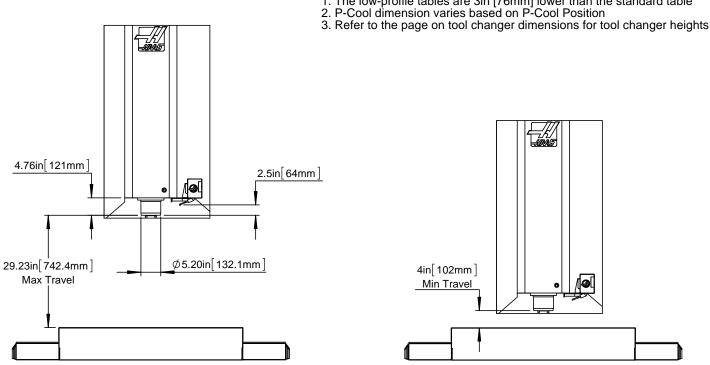


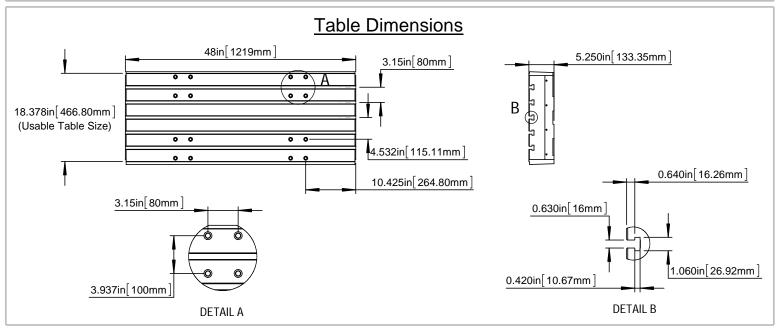
- 1. The table shown is at XY home, the dashed line is the table at max XY travels
- Measurements are from the edge of the table to the nearest obstruction
 Dimensions shown are at the top of the table, dimensions are reduced as the height increases (5 degree slope inside the sheet-metal)
- 4. Dimensions are symmetrical unless otherwise stated

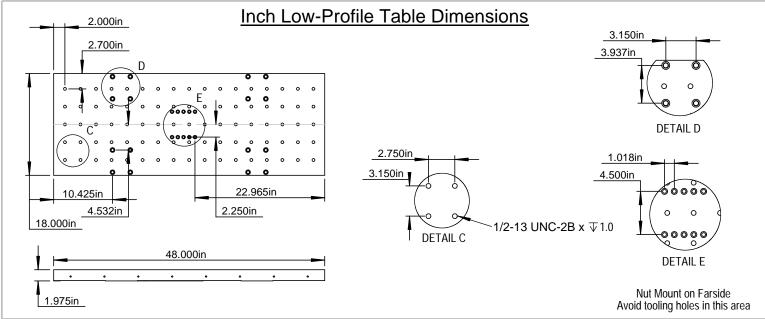
Z Axis Clearances

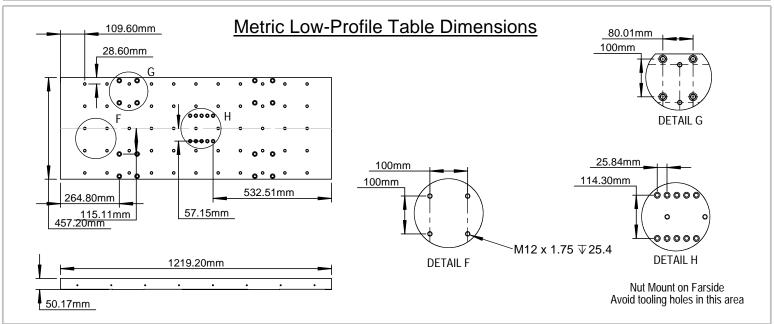


1. The low-profile tables are 3in [76mm] lower than the standard table

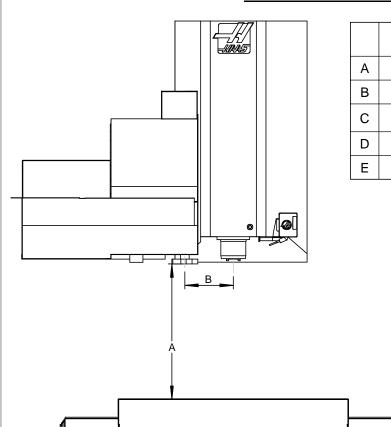




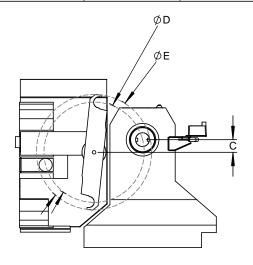




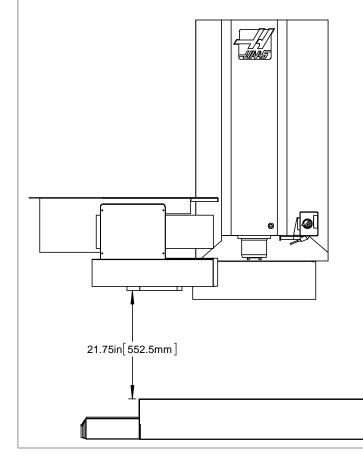
Side-Mount Tool Changer Travels

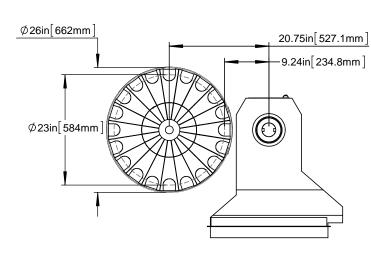


	24+1 Pocket		40+1 Pocket	
Α	27.00in	685.8mm	26.75in	679.5mm
В	10.00in	254.0mm	12.00in	304.8mm
С	3.00in	76.2mm	4.00in	101.6mm
D	20.88in	530.3mm	25.88in	657.3mm
Е	24.08in	611.7mm	29.07in	738.4mm



Umbrella Tool Changer Travels





The Umbrella Tool Changer moves in towards the spindle to do a tool change.